



Garnering Insight in Administration, **Evidence-Building, and Translation of Findings in Primary Care PBRNs**

Rebecca Roper, MS, MPH **Director, Practice-Based Research Network Initiative**

June 30, 2014



- PBRN Community
- Addressing Gaps
 - Administration
 - Evidence Building
 - ▶ Dissemination, Translation
- What next?



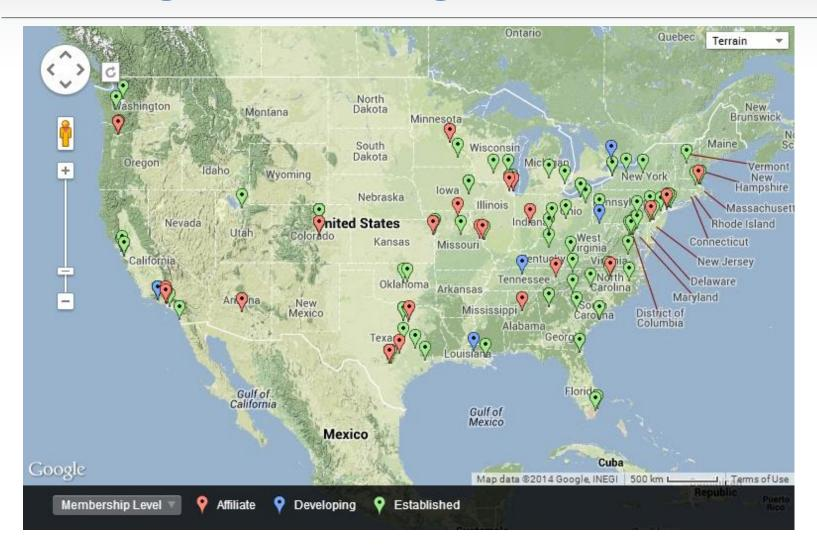
2014, 15-year Anniversary for AHRQ Support of PBRNs



- Program has grown from ~10 Registered PBRNs in 1999
- April 2014, 157 Registered PBRNs
 - Serving 55 million Patients
 - Underrepresents actual size of PBRN community
- Summer Registration Update, join the conversation



Practice-Based Research Networks: Agents of Investigation, Transformation





157 AHRQ Registered PBRNs

PBRN Network Coverage:

Regional: 33%

State: 25%

► Local: 19%

National: 23%



Types of PBRN Networks

Mixed Networks: 35%

Family Medicine Networks: 31%

Pediatric Networks: 13%

Internal Medicine Networks: 3%

Nursing Networks: 3%

Pharmacy: 3%

Other Networks: 11%



AHR PBRN Practices



Number of member practices or clinics: 24,662

- ► Number of practices per PBRN:
 - Average—159
 - Median---36
- ► 4,984 practices with PCMH designation
- 2,757 practices pursuing PCMH designation

>76,979 clinicians



AHRA PBRN Capacity-Building Activities

- Opportunities to participate in developing research agenda/grant submissions (76%)
- Opportunities to co-author research presentations/publications (76%)
- Training in human subjects protection/research ethics (51%)
- Practice facilitators/coaches/QI coordinators (37%)
- Technical assistance for practice transformation efforts (e.g., PCMH, meaningful use, NCQA) (31%)
- Maintenance of Certification Part IV (20%)



AHR Trans-PBRN Collaboration

Type of Collaborative Project/Study	Number of PBRNs (Percent) (N=64)
Project planning prior to receiving funding	46 (72%)
Grant writing and submission	53 (83%)
Study implementation (including study staff training)	41 (64%)
Dissemination of best practices / research results	30 (47%)



Percent of PBRNs, By Partnership Type

PBRN Partners	Percent of PBRNs
Academic Medical Centers	52%
Professional Associations	36%
Community Organizations	34%
Public Health Agencies	33%
Large Health Systems	25%
Others	48%



PBRN Listserv Bi-Weekly Digest





PBRN in Search of...



Funding/employment opportunities



PBRN-sponsored upcoming events http://pbrn.ahrq.gov/events



Dissemination/learning opportunities



Tools and resources



PBRNs in the news and publications



Upcoming: Learning Groups and Guidance Documents

- Rapid-Cycle Research: Intersection between evaluation research and quality improvement
 - Kick-off today
 - Embassy/Patuxent Room, 10:30am
- Possible Future Topics:
 - PBRN Administration/Recruitment
 - Patient Engagement
 - Suggestions?






Maintenance of Certification, Part IV Modules in 2015/2016

Self-Management Support Library Prevention & Chronic Care Program

http://www.orau.gov/ahrq/s ms_browse.html




http://www.ahrq.gov/professionals/prevention-chronic-care/improve/system/health-assessments/



Dissemination Partners

- 2013 Assistant Secretary Koh's PBRN-Vaccine Publication Contest
 - Connections between AHRQ, PBRNS, and the respective CDC and DHHS Vaccine Office were strengthened.
- Harnessing Health Information Technology to Assist Individuals and Teams: Practical Insights from the Journal of Ambulatory Care Management, PBRN issue, April-June 2014
 - Practical Insights, of travails and triumphs were provided.







AHRQ PBRN Resource Center: National Webinar Presenters













































AHRQ-sponsored National Webinars

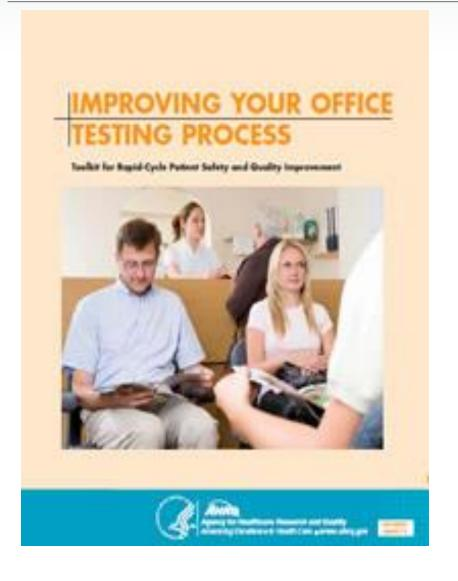
- EHR to Support Comprehensive, Coordinated Primary Care (382 attendees)
- Health assessments (343 attendees)
- Practice facilitation (315 attendees)
- Patient engagement (275 attendees)
- Health information technology (208 attendees)
- PBRN workforce (116 attendees)
- Adolescent populations (77 attendees)
- Behavior change theory (69 attendees)
- PBRN mentorship (55 attendees)
- Collaboration with AHRQ programs (22 attendees)



AHRQ Primary Care YouTube Channel: https://www.youtube.com/user/AHRQprimarycare/playlists



Rapid-Cycle Patient Safety Quality Improvement



- Well-received reference
- Available in electronic and hardcopy
- CDN-sponsored CEearning webinar by Dr. Milton (Mickey) Eder
- http://www.ahrq.gov/professionals/qu ality-patient-safety/qualityresources/tools/office-testingtoolkit/index.html



Upcoming National Webinars



Administration

- Managing Multiple IRBs
- ► PBRN Research Good Practices, Sept 30
- Mission Statements and Strategic Plans, TBD

Evidence Building/Research Methods

- ► July 29, 2014, 3:30 PM to 5:00 PM EDT Contemporary Issues in Economic Assessments of Interventions in Primary Care
- ► December, TBD Practical Findings of the Rapid-Cycle Grantees on how to Meet Meaningful Use Objectives.

Translation into Practice

▶ TRANSLATE





For what do you wish?





Send AHRQ PBRN Resource Center your suggestions:

pbrn@abtassoc.com



AHRO PBRN Resource Center Staff



Gabriella Newes-Adeyi, PhD, MPH Project Director



Kristin Mikolowsky, MSc Project Manager



Michael Parchman, MD, MPH Senior Advisor and Horizon Scan Lead



Lisa LeRoy, PhD, MBA Learning Networks Co-Lead



Kim Johnson, MBA, MS Learning Networks Co-Lead



Judith Schaefer, MPH Learning Networks Co-Lead



Deborah King, MSW, LICSW Learning Networks Support



Tana Brown, BA PBRN RC Support



Thank You

http://pbrn.ahrq.gov



PBRN Human Subjects Protection/ Research Ethics Training

Type of Human Subjects Protection/Research Ethics Training Used by Member Practices		
Training	Total PBRNs (Percent) (N=149)	
CITI Course in The Protection of Human Research Subjects	98 (66%)	
Local institution provides training	51 (34%)	
NIH Office of Extramural Research: Protecting Human Research Participants	41 (28%)	
PBRN incorporates ethics discussions and trainings at its meetings	18 (12%)	
No training is provided	14 (9%)	
Other	14 (9%)	



Distribution of Practice Facilitators / Coaches / QICs across PBRN Characteristics

Distribution by EHR use:

Percentage of member practices using 1 or more EHRs	Percentage of practices with at least 1 Practice Facilitator / Coach / QI Coordinator
0 – 75% (n = 34)	74%
75 – 100% (n = 66)	55%

Distribution by patient-centered medical home (PCMH)

designation:

Percentage of member practices which have PCMH designation	Percentage of practices with at least 1 Practice Facilitator / Coach / QI Coordinator
0% (n = 33)	55%
>0% but <50% (n = 36)	61%
50% or greater (n = 24)	46%