6/25/2018

PRACTICE FACILITATION SUCCESSES IN LARGE-SCALE DEPLOYMENT OF SOGI QUALITY METRIC ACROSS LA COUNTY DHS





BACKGROUND

- LGBTQIA community is often underserved in health care
- LGBTQIA community has higher rates of some health conditions and psychosocial risks like discrimination, harassment, victim of violence, etc.
- CMS requires the capture of Sexual Orientation and Gender Identity (SOGI) information as a part of routine medical care
- Practice Facilitators or Practice Coaches can be a resource for training, implementation and maintaining new requirements

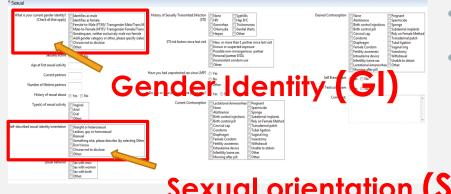
SETTING & PARTICIPANTS

- LA County is the 2nd largest municipal health care system in the country
- LA County DHS is participating in Public Hospital Redesign & Incentives in Medi-Cal Program (PRIME) and Transforming Clinical Practice Initiative (TCPI) programs from CMS
- LA County DHS has Primary Care at 12 health centers and ambulatory care networks where new data capture for SOGI was implemented

METHODS

- Enhancements to DHS EHR for data capture
- Practice Coaches delivered academic detailing of new SOGI workflows + real-time audit & feedback + performance monitoring and reporting
- RE-AIM used to evaluate process and outcomes

ENHANCEMENTS AND TRAINING

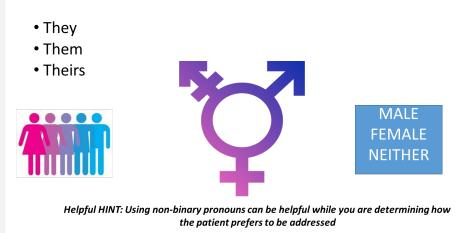


- EHR workflow modifications
- Detailed item instruction within EHR

Sexual orientation (SO)

- Education about sexual • orientation and gender identity
- Describing vocabulary
- Tips for asking questions to reduce discomfort

Gender Pronouns: Non-Binary Pronouns



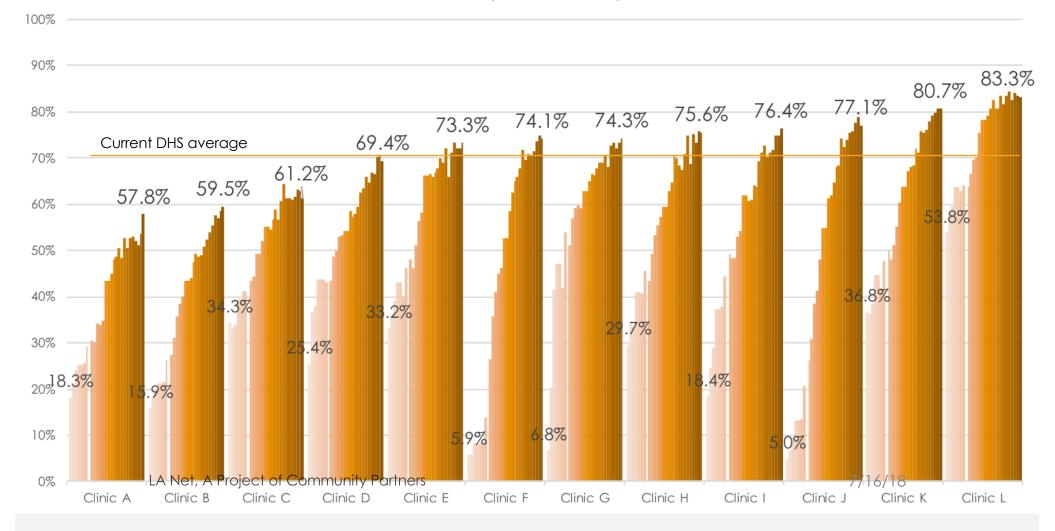
7/16/18

RE-AIM EVALUATION

RE-AIM	Result
Reach	Baseline: 0 patients 8-months: 174,560 patients impacted (estimate)
Effectiveness (weekly process improvement)	Baseline: 0% 8-month post: 70.3% weekly average across County (range 57%-83%)
Adoption	95% care team (CMAs) adoption across 12 HCCs
Implementation	<u>Barriers</u> : time, discomfort by staff and patients, cultural and language differences <u>Facilitators</u> : CMS/PRIME incentives; Unified leadership and message; simple workflow w/ choices of several methods; One-to-one academic detailing & audit and feedback; small trainings on the "why" built readiness; persisted over time (not a one-off)
Maintenance	100% of sites show continued increase in % of patients each week with SOGI collected or already present in 7/16/18

RESULTS

SOGI Completion Rates by Cluster Nov 2017-May 2018 Weekly Trends



NEXT STEPS & CONCLUSION

• Next steps: Use the SOGI data to improve care

 Practice coaches are effective in supporting rapid deployment of new workflows – in this case SOGI – when part of a multi-method approach to QI

6/25/2018

Thank You

QUESTIONS?

Jennifer Aiello, MS <u>Jennifer.Aiello@lanetpbrn.net</u> Emily Bullard, MPH <u>Emily.bullard@lanetpbrn.net</u> Dane Hansen, MHA <u>Dane.Hansen@lanet.pbrn.net</u> Lyndee Knox, PHD <u>Lyndee.knox@lanetpbrn.net</u> Tyler Seto, MD





LA Net, A Project of Community Partners